

EDUCATIONAL WORKSHEETS

Stairting Stait Words



BURRABOOKS





SELFGING SIGHT WOFDS WORKBOOK





www.burrabooks.com.au

Starting Sight Words ~ Workbook

written by Louise and Greg Porich © Burrabooks Pty Ltd. First Published 2007

ABN 22 070 006 085 P. O. Box 611, Moruya NSW 2537 Ph: 0244 742 355 Fax: 0244 742 399

All rights reserved.

Except under the conditions described in the Copyright Act, 1968 of Australia and subsequent amendments, no part of this publication may be reproduced, stored in a retrieval system or transmitted in any form or by any means, electronic, mechanical, photocopying, recording, scanning or otherwise without the express prior permission of the copyright owner.

As with all Burrabooks publications every attempt is made to acknowledge copyright. Any infringements are purely coincidental and the publisher offers apologies where applicable.

Some parts of this book were previously published in 'Starting Sight Words ~ Book One' BUR-5012 and 'Starting Sight Words ~ Book Two' BUR-5013

ISBN: 978-1-92098-238-6

www.burrabooks.com.au

mail@burrabooks.com.au
Latest books, news & more.





BUR-9505

SCRIFTING SIGHT WOFDS WORKBOOK

Introduction

Starting Sight Words ~ Workbook provides activities to help young students recognise and use high frequency sight words.

- * The activities are simple and repetitive in order for the students to experience success and develop confidence in these early stages of reading.
- * The activities focus on the visual aspects of words, so that the students will begin to develop quick word recognition and be able to use these words in conjunction with developing phonetic awareness.
 - * 135 high frequency sight words are covered.

Contents

Page 2	boy, the, girl
Page 3	red, mum, dad
Page 4	and, to, was
Page 5	big, little, in
Page 6	green, yellow, blue
Page 7	ran, it, of
Page 8	my, on, am
Page 9	at, is, did
Page 10	us, get, can
Page 11	up, had, cat
Page 12	three, two, one
Page 13	look, pet, if
Page 14	but, yes, got
Page 15	him, man, bus
Page 16	go, fun, home
Page 17	six, five, four
Page 18	will, they, have
Page 19	like, an, we
Page 20	me, all, his
Page 21	then, she, be
Page 22	this, he, any
Page 23	see, here, seven
Page 24	ten, nine, eight

Da 22 25	
Page 25	with, ball, run
Page 26	went, jump, look
Page 27	do, saw, dog
Page 28	are, that, you
Page 29	for, where, day
Page 30	them, been, as
Page 31	so, from, school
Page 32	no, how, has
Page 33	not, or, play
Page 34	her, there, any
Page 35	said, out, baby
Page 36	by, good, into
Page 37	much, our, now
Page 38	when, say, down
Page 39	black, car, just
Page 40	left, must, away
Page 41	brown, want, pink
Page 42	thing, took, came
Page 43	long, back, come
Page 44	about, after, some
Page 45	only, could, their
Page 46	what, your, under

Draw a boy and a girl playing.



Trace the words and write them again.

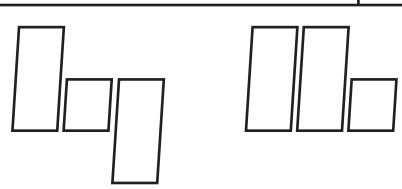
000

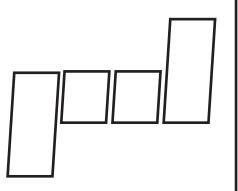
the

Trace the words that are the same as the first one.

boy	boy	bac	d bo	y de	ad b	0y
the	he	the	the	this	the	he
girl	girl	girl	90	gef	girl	90

Write the words in their correct shapes.





Colour the 'girl' fish red. Colour the 'the' fish blue. Colour the 'boy' fish green.



Trace the words.

red

MUM

		31					<u> </u>			<u> </u>		(C	19			
					Co	oloui	r the	e co	rrec	l lett	ters to	mak	e the	word.	Write it	again.
	rec	d		r		y		e		b	m		d			
n	nur	n		m		<u>a</u>		U		n	m		e			
(dad	d		b		d		<u>a</u>		b	U		d			
										Unj	iumble	the	letter	rs and	write the	word.
a	d	d				Y	n	n	11	1			r	de		
					F	ind '	the	wor	ds 'a	ad,	mum,	red'	as m	any tir	nes as y	ou can.
d	m	и	m	и	m	и	m	1	r		dow	m	any	did	you f	ind?
a	и	u	и	b	d	a	d	d	9			SE	m	num		
d a	m u	s	r	e	r	e	d	d	d				r	red		
d	m		m		r	е	r	j	и		Coac		a	lad		
		\			M	atcl	h the	e be	ginn	ing	to the	corr	ect er	nding.	Write the	e word.
T.				d			UI	m						Write	m	m
3/	r						e	d						the issing		7
	Moon	Vν.	3				a	_					""	issirig		

www.burrabooks.com.au

Draw a dog Trace the words and write them again.



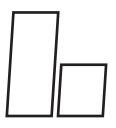
:

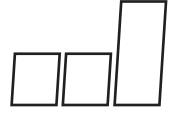
Was

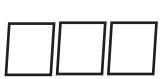
Trace the words that are the same as the first one.

was	was	S	aw	WG	IS	am	Was	
to	10	TO	ÎŢ	fo	at	} fo	f0	
and	end	<u>a</u> l	nd	ahe	<u>[</u>	and	end	


Write the words in their correct shapes.







Colour the 'was' hippos green. Colour the 'and' hippos blue. Colour the 'to' hippos red.





Draw a big yellow dog.

Trace the words.

big



Colour	the	correct	letters	to	make	the	word.	Write	it	aaain.
	1710	COLLECT	icrici 3		HIGKE	1710	00 01 01.	V V II II II G	••	agairi.

in	9	S	Ő	e	n	W	
little		Î	Image: Control of the	f		e	
big	@	b	ĺ	a	g	d	

Unjumble the letters and write the word.

gib tiltle ni

Find the words 'big, little, in' as many times as you can.

1	i	t	t	1	е	b	i	9	j	How many did you find?
n	И	i	n	n	9	i	1	p	Z	big
e	1	<i>†</i>	<i>†</i>	i	1	9	y	i	i	
n	9	i	b	1	i	t	t	1	е	
b	i	9	i	b	n	n	i	n	i	little

Match the beginning to the correct ending. Write the word.

Ersz	n	Write	bg
=> Equi.3	ittle	the missing	ittl
S b	ig	letters.	i

www.burrabooks.com.au

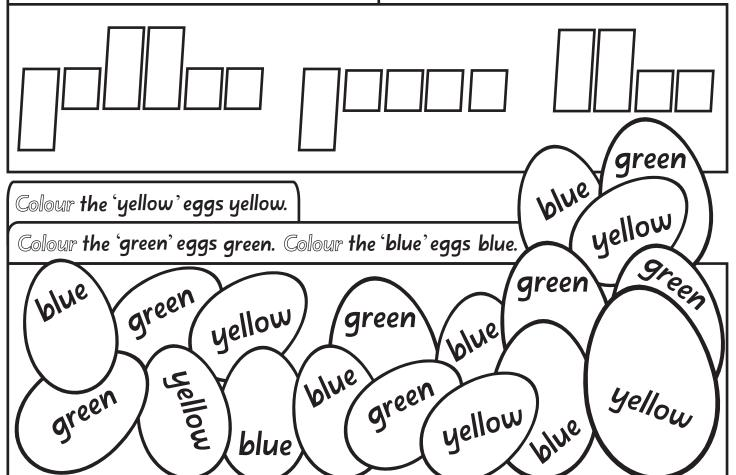


green yellow blue

Trace the words that are the same as the first one.

yellow	little	yellow	yellow	yell
green	green	grow	green	green
blue	blue	blow B	olue blu	ie be

Write the words in their correct shapes.





Trace the words.







Colour	the	cor	rect	let	ters	to	make	e the	word.	Write it	again.
		0	1	П	1	П		П			

it	0	e	Î	d	Image: second content of the content		
of	T T	0	f	0	f	e	
ran	g	r		W		m	

Unjumble the letters and write the word.

Find the words 'ran, it, of' as many times as you can.

0	r	a	n	a	r	а	n	a	r	How many did you find?
h	f	0	f	t	r	a	n	i	<i>†</i>	of [
0	0	0	f	0	r	а	n	i	<i>†</i>	i+
9	w	j	а	t	i	t	i	t	b	
t	е	0	y	0	i	j	h	d	j	ran

Match the beginning to the correct ending. Write the word.

r	f	 Write	a
	an	 the missing	t
O manual O	t	 letters.	O

www.burrabooks.com.au

Draw a cat on my mat. Trace the words and write them again. Trace the words that are the same as the first one. in am am am am am an on Oh mo mo OM OM OM by me my my my Write the words in their correct shapes. Colour the 'am' cans yellow. am Colour the 'on' cans red. Colour the 'my' cans green on am on on on am

on

on



Draw a rat and a man.

Trace the words.



		Colour :	the corr	rect lett	ers to m	ake the	word. Write it again.
did	e	d	a	ĺ	C	d	
is	d	Î	C	U	S	m	
at	a	m	n	S	W	分	

Unjumble the letters and write the word.

Find the words 'did, at, is' as many times as you can.

d	i	d	d	i	d	d	i	d	1	How many did you find?
S	i	S	i	S	d	i	d	i	d	is is
a	†	p	m	9	d	S	d	d	y :	did
t	а	t	k	S	i	i	j	h	0	ulu .
a	a	t	i	b	d	i	d	j	y	at

Match the beginning to the correct ending. Write the word.

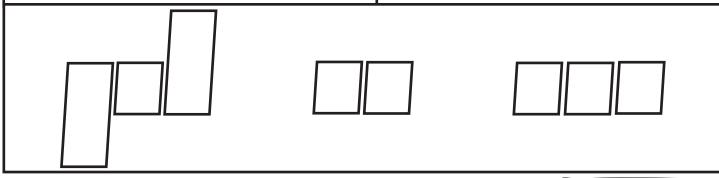
d	<i>†</i>	Write S
a	S	the missing †
	id	letters. dd
© Burrabooks	www.burrabooks.com.au	'Starting Sight Words ~ Workbook' 9




Trace the words that are the same as the first one.

get	get	90	2T	got	get	jef	jet
us	US	ÎS	US	US	<u>as</u>	US	US
can	can	G	an	cat	car) C(an

Write the words in their correct shapes.





Colour the 'us' vans red.



Draw a cat up a tree.

Trace the words.

|--|

up

Q

had

cat

S


Unjumble the letters and write the word.

dah

tac

Find the words 'had, up, cat' as many times as you can.

h	а	d	p	h	а	d	<i>†</i>	C	S
а	a	и	a	и	1	<i>†</i>	a	С	b
d	j	d	и	p	и	t	С	h	h
p	и	p	и	p	n	С	h	a	d
†	a	С	a	t	и	p	d	d	t



up had cat

Match the beginning to the correct ending. Write the word.

Write the missing letters.

h...d

Draw two blue dogs.



Trace the words and write them again.

thiree

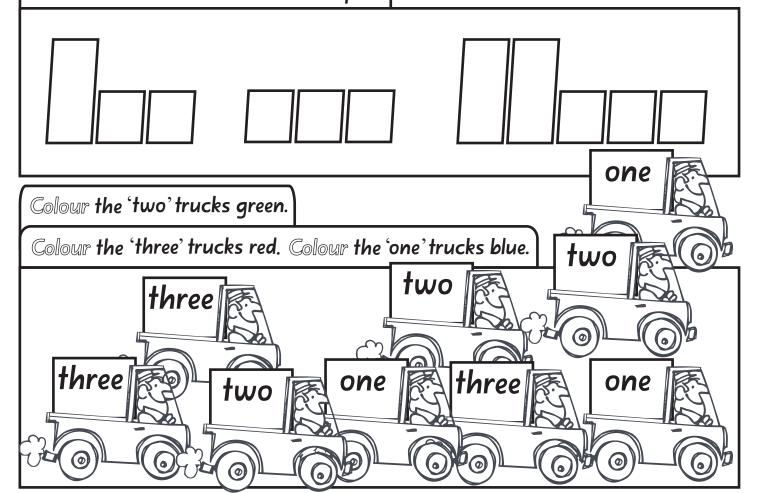
tWo

one

Trace the words that are the same as the first one.

two	two	100	fwo	fwo	fop
three	three	thr	ee 11re	ee th	ree
one	one	ohe	and	0h	one

Write the words in their correct shapes.





Draw a boy and his pet.

Trace the words.



Colour the correct	t letters to make	the word.	Write it	again.
00.00				

look		g	0	b	0	k	
if	Ĵ	Î	h	a	f	f	
pet	p	e	W	f	f	f	

Unjumble the letters and write the word.

kool

Find the words 'pet, if, look' as many times as you can.

i	i	i	f	k	0	0		i	f	How many did you find?
f	p	f	p	f	p	1	0	0	k	pet [
i	e	e	i	e	k	0	0	1	f	
f	t	f	t	1	0	0	k	0	i	look
p	е	t	е	p	9	k	i	f	k	it

Match the beginning to the correct ending. Write the word.

	f	Write Io
	et	the missing f
p	ook	letters. pt
© Burrabooks	www.burrabooks.com.au	'Starting Sight Words ~ Workbook' 13

Draw seven green men.



Trace the words and write them again.



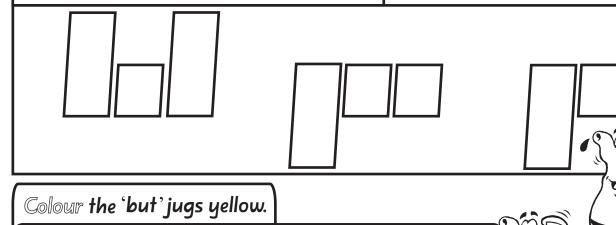
UES

got

Trace the words that are the same as the first one.

but	but	boy	but	but	bat	ו
got	gut	got	got	gut	got	
yes	yes	yes	yes	yef	yes	yes

Write the words in their correct shapes.





yes



Draw a man on a bus.

Trace the words.

him

man

bus

	Ј Ц Ц		ШL					
		Colour	the cor	rect lett	ers to m	ake the	word.	Write it again.
him	h	k	ĺ	b	m	m		
bus	f	b	И	0	S	@		
man	m	e	a	S	W	n		
				Unj	umble tV	ne letter	s and w	urite the word.
mhi.			sul	.		ni	ma	I
		Find t	he word	ds 'him,	man, bu	s' as m	any tim	es as you can.
b u s	s h	m m	a n	S	How I	many	j did	you find?
ufu	u h	i m	a n	u		r	nan	
s b m h i m	b b i h	h m	a n	b		8 1 N I	him [
h b u	s h	l a k n	z a a m	S		7 K3 &	bus	
		Match	the beg	jinning t	o the co			Vrite the word.
	m		im			(Vrite	mn
	h		an				the ssing	i
862	b		us			le	ters.	bs

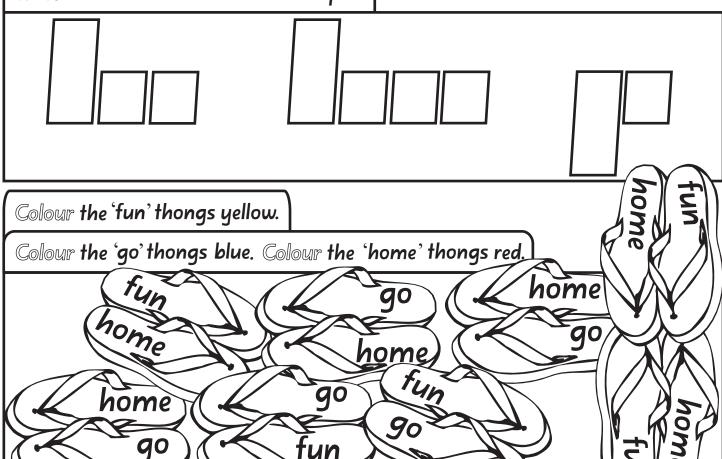


go fun home

Trace the words that are the same as the first one.

fun	fun	fin) fl	an	fan	fun	
go	90	90	TO	90	90	do	G 0
home	hom	ne l	ham	h	ome	hon	ne

Write the words in their correct shapes.





Draw six blue homes.

Trace the words.

 \bigcirc

 C_0

SI			JVe	I C	DUIT
		Colour the cor	rect letters to	make the wor	d. Wrife it again.
six		s i	m	@	
four	Q	f h	0 4		
five	f	m i	U W	@	
			Unjumble	the letters and	d wrife the word.
sxi		eut	Fi	uor	f
		Find the wo	rds 'six, five, f	our' as many t	imes as you can.
s i x	r u	o f s i			imes as you can. d you find?
x f x	e s	ofsi yfou	x Hou	y many dio) six	
x f x i i u	e s e u	ofsi yfou ifiu	x Hou	y many dio) six five	
x f x i i u	e s e v	ofsi yfou ifiu	x How r	į many dio) six – five	
x f x i i u s i x	e s e u i s	o f s i y f o u i f i u i x o u o f i v	x How r d r e	many die six five four	
x f x i i u s i x	e s e u i s	o f s i y f o u i f i u i x o u o f i v	x How r d r e	many die six five four	d you find?
x f x i i u s i x	e s e u i s	ofsi yfou iffiu ixou ofiv	x How r d r e	many die six five four correct ending	d you find? Write the word. fve

Draw three green dogs.



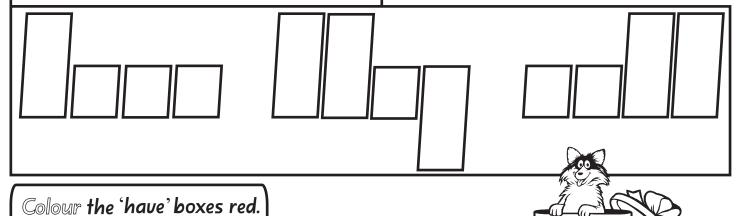
Trace the words and write them again.


Theu Maye

Trace the words that are the same as the first one.

they	they	that	they	they	the
have	have	had	have	have	he
will	will	will (well u	yill we	300

Write the words in their correct shapes.







Trace the words.

7 11

		Ž	(2)				((<u>//(</u>	2		
				Co	lour	the	cor	rect	lett	ers t	o n	nak	e th	e u	vord	1. \(\frac{1}{2}\)	Wir	ite	it a	gair	1.
we	2		r		g		W		9	@	9										
an	1		f		r		g		3	m	า		n								
like	e				e		Î		2	k			e								
									Unj	umbl	le tl	he l	ette	ers	ana	d w	yrit	te t	he u	vora	= .
kil	e					e	u	,						n	a						•
																					_
					Fi	nd t	he u	vord	s 'lil	ke, aı	n, u	ve' c	is n	nar	ny ti	im	ies	as	you	сан	= า. =
e w	—	е	w	е	Fi	nd t	he u	vord:		Hou	W l										
e w k k	—	i	k	е	e	l w	n	a			W l	m		y							
k k i l	l i	e i k	k e	e k	e i w	I w n	n a e	a n n		Hou	W l	m		y u	die						
	l i k	i	k	е	e	l w	n a e	a		Hou	W l	m	an	y u	die Je						
k k i l l w	l i k	i k l	k e	e k i	e i w a i	I w n w	n a e a e	a n n n		Hou			am	y u a	die ve in ke		ye	DUI	fic	าฝร	
k k i l l w	l i k	i k l	k e	e k i	e i w a i	I w n w	n a e a e	a n n n		Hou			an ct e	y u	die ve in ke		ye	DUI	fic	nd!	
k k i l l w	l i k	i k l	k e	e k i	e i w a i	I w n w	n a e a e bec	a n n n		Hou			ath e	y u a a a a a a a a a a a a a a a a a a	die Ve In ke ling.		ye	DUI	fill he u	nd!	

Draw ten yellow balls.



Trace the words and write them again.

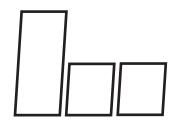
MAE

Mis

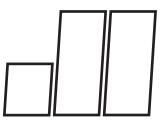
Trace the words that are the same as the first one.

me	me	me	We	me	We	me
all	all	all	ball	all	call	all
his	hit	his	his	hip	his	his

Write the words in their correct shapes.








Colour the 'his' heads red.

Colour the 'all' heads blue. Colour the 'me' heads green.





Trace the words.

Then

she

be

		Colour	the cor	rect lett	ers to m	nake the	word. Write it again.
be	d	f	b		n	e	
she	q	S	U	h	d	e	
then	f	a	h		e	n	
				Unj	umble tl	he letter	rs and write the word.

hes hetn eb

Find the words 'then, she, be' as many times as you can.

S	S	S	b	e	b	t	S	<i>†</i>	S	How many did you find?
h	h	t	h	e	n	b	h	h	n	she
e	e	е	b	е	h	е	е	e	e	
h	h	t	h	е	n	S	h	е	n	be be
S	S	t	b	S	b	t	S	†	Ь	then

Match the beginning to the correct ending. Write the word.

b	е	Write	se
5	hen	the missing	е
+	he	letters.	thn

www.burrabooks.com.au



this

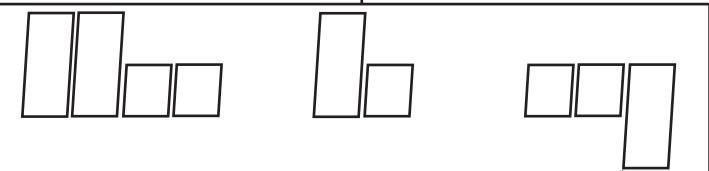
ne

any

Trace the words that are the same as the first one.

this	this	th	is h	is '	the	this)
any	any		any	ah	ny c	any	any
he	he	he	she	sh	e h	ne h	ie be

Write the words in their correct shapes.



Colour the 'this' balloons red.

Colour the 'he' balloons yellow. Colour the 'any' balloons green.

he





Draw seven green see-saws.

Trace the words.

COIIOV

	5	(2)))	Mere Seven					VEIN				
					Col	lour	the	cor	rect	lett	ers to m	nake th	e word.	Write it again.
2	see	•	(W		S		<u>a</u>			Ĩ	e]	
h	ere	2		h		<u></u>		<u>a</u>		7		@]	
se	eve.	n		S		<u></u>	0	W	U	7	e	n]	
										Inji	umble ti	he lette	ers and	write the word.
e	Se	2				U	e	n:	se			r	eeh)
					Fir	nd tl	ne w	ord	s 'hei	re, s	seven, so	ee' as n	nany tin	nes as you can.
S	S	S	S	е	U	е	n	е	S		How 1	man	y did	you find?
S	е	е	r	е	h	е	r	e	e			V	nere [
e 5	e	e	r	S	U	S	r	S	U g	=			see	
h	h	r	a	е	h	е	n	w	n	7		S	even	
					Me	atch	the	beg	innir	ng t	o the co	orrect e	ending.	Write the word.
Г	_(ŜÒ	7	S		(er	e					Write	seen
		7	/	h		e	U	2n				n	the nissing	se
ر ا		\\\{\tilde{\chi}\}	_	S			99	2				16	etters.	hre



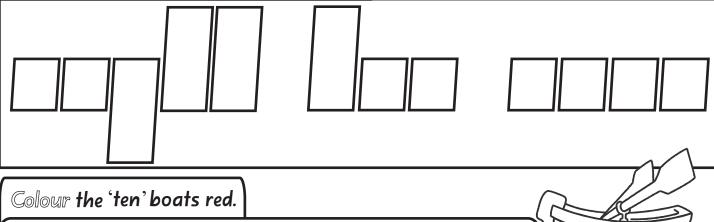
Ten

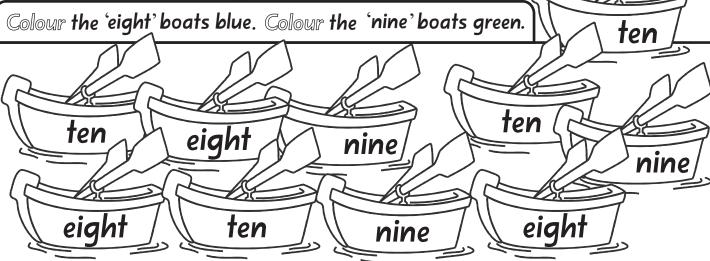
MIME

Trace the words that are the same as the first one.

ten	ten	tin	ten	ten	ten	tan
eight	eight	@[](ght	egg	eight	
nine	nine	n@	ne	nine	nine	

Write the words in their correct shapes.







Trace the words.

with hall

MINIM

		<i>/</i>					
		Colour th	e correc	t letters to	make the	word.	Wrife it again.
with	r		ĵ	b	h		
ball	b		a	t I			
run		@	U	d n	e		
				Unjumble	the letter	rs and w	rite the word.
nur.		h	tiw	!	lc	ıbl	
		Find the	words '	with, ball, r	un' as m	any tim	es as you can.
rtb	y b	t w i	t h	How	many	g did y	you find?
run	a a	b b i	1			vith	
ruh	1 1	abi Iwi	t p	- / (an) 1	· }}}\ 1	run	
r u b	a I I u	I w i	t h			ball	
		Match th	e beginr	ning to the c	correct en	nding. \forall	Vrite the word.
	b	it	h			Vrite	wt
1 To	r	a	·II			the issing	all
	W	и	n		le	tters.	r n



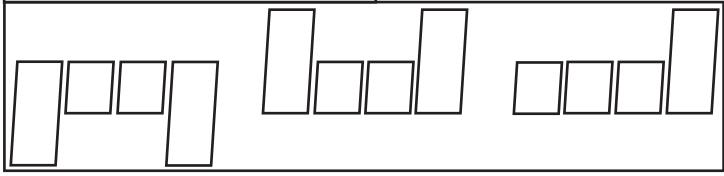
went jump look

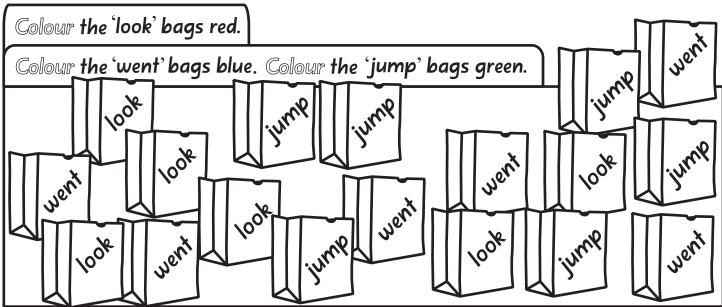
.....

Trace the words that are the same as the first one.

went	went	want	went	want
jump	ramp	jump	jump	jump
look	look	like lo	ok loc	ok luck

Write the words in their correct shapes.







Trace the words.

	0		S		<u>U</u>		Q(09
		Colour t	he corr	rect lette	ers to m	ake the	word.	Write it again.
saw	r	S	@	a	m	W		
do	m	a	d	n	0	e		
dog	b		a	0	g	y		
				Unju	ımble th	e letter	rs and u	urite the word.
odg			0	d		a	sw	
		Find	the wo	rds 'do, d	dog, sav	v' as m	any tim	es as you can.
g d g o o d d o g d o g d o g	d g d o o d o g d w	g d o s d w	a s a w a s	w a s	low r	S	did aw [do [dog [you find?
	G 00	<u>u </u>	<u> </u>	<u> </u>	411	\sim		
<u> </u>	<u> </u>				the co	rrect er	nding. ${\mathbb V}$	Vrite the word.
	d				the co	V	Vrite	Vrite the word.
	d S	Match i			the co	mi		

www.burrabooks.com.au

Draw a man and a girl.



Trace the words and write them again.

are

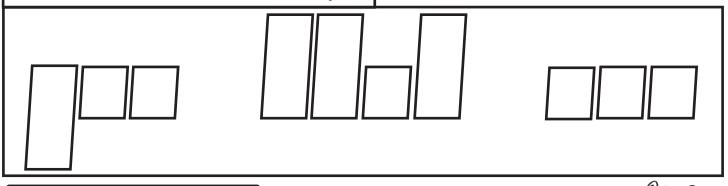
that

404

Trace the words that are the same as the first one.

are	are	are	arm	are	arm
that	that	this	than	tha	it hat
you	your	you	you	you	ir you

Write the words in their correct shapes.



Colour the 'you' teddies red.

Colour the 'are' teddies blue. Colour the 'that' teddies green. That

(that) are you are you

that that are that you are

are

you



Trace the words.

where dan

	Ш		クL						L/ L	16		S 		G _L		<u> </u>		
					Co	lour	³ the	e cor	rect	lett	ers to r	make	the	word	. M	Yrite	it ag	ain.
l w	he	re		W		h		e		a	r	@	?					
6	lay	1		b		<u>a</u>		e		a	g	y						
7	for	•		f		b		f		a	0		2					
										Unjo	umble i	the let	tter	s and	wr	rite tl	he w	ord.
f	rc)				e	r	he	?W	,			Ч	ao	1			
													J					
											ıy, whe					s as	you	 can.
w	е	r	е	h		nd t				r, do		ere' as	ma	any tii	me			
w	d	f	0	r	W o	nd t h f	he (word r	ls 'fo e d	r, do	ıy, whe	ere' as	m ny	any tii	me I y			
l	d	f	о У	r	w o d	nd the f	e 0	r r f	ls fo e d a	r, do	y, whe	ere' as	ny ny	any tii did	me I y			
h	d	f	0	r	w o d	nd the following forms of the following forms	he (r r f	ls fo e d a	r, do	ly, whe	ere' as	ny ny nh	any tii dlidi ere	me I y			
h e r e	d d d	f a a	o y y	r f a	w o d d w	nd the following formal in the	he i	r r f o	ls fo e d a y e	r, do	ly, whe	ere' as	my my uh fo	any tii did nere or ay	me] y	Jou	fin	
h e r e	d d d d	f a a	o y y y	r f a	w o d d w	nd the following the house of t	he o	r r f o	ls fo e d a y e	r, do	low Fig.	ere' as	my My for do	any tii did nere or ay	me] y	JOU Tite t	fin	ord.
h e r e	d d d	f a a a a	o y y y	r f a	w o d d w	nd the following the house of t	he o	r f o r	ls fo e d a y e	r, do	low Fig.	ere' as	my h	any tii did nere or ay	me	JOU Trite t	fin	ord.



them

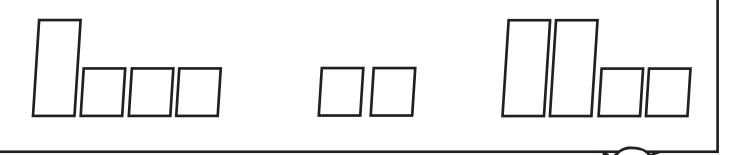
been

GS

Trace the words that are the same as the first one.


them	them		them		ther	m {	then		
as	is	<u>as</u>	<u>as</u>	is	İS	<u>as</u>	<u>as</u>		
been	be	eh	been		066[b	be	een		

Write the words in their correct shapes.



Colour the 'as' birds yellow.

Colour the 'been' birds green. Colour the 'them' birds blue.



been



Draw a dog at school.

Trace the words.

50			<u> </u>	<u>()</u>				51	<u>(</u>	oM]((<i>))(</i> (<u>リ</u> []
		Colou	r the	e cor	rect	lett	ers to r	make	the	word.	. W	rite it	again.
so	a	@		S		d	0						
school	S	C		h		0	0						
from	f			C		0	m		อ				
						Unj	umble i	the let	tter	s and	wri	te the	word.
hoso	cl				05	S			m	nor	f.		
		Find to	he w	ords	; 'so,		n, scho						
s c h	0 0	Find to	he w		s 'so,		n, scho						
f f f	S O	1 f 5 0	r	o m				ma	ny				
f f f s r r	S 0 S S	I f	r	0 m 0	m s l			ma	ny	did m			
f f f s r r o s o	S O	I f s o c h	r	o m	m s l			ma	ny fro	did m			
f f f s r r o s o	S OS SO S	I f s o c h f r f r	r r o o	0 m 0 m m	m s l m	Addition in the second		ma 1	fro si ch	did m o ool	y	ว อน f	ind?
f f f s r r o s o	S OS SO S	I f s o c h f r f r	r r 0 0	0 m 0 m m	m s l m n	Addition in the second	How	ma 1	fro Si ch	did m o ool	y	OU f	ind?
f f f s r r o s o	S OS SO S	I f s o c h f r f r	r r 0 0	o m o m m	m s l m n	Addition in the second	How	ma 1	fro Si ch	did m o ool ool	Wri	OU f	ind? word.



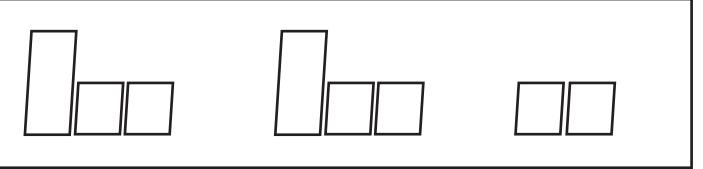
no how has

.....

Trace the words that are the same as the first one.

no	ho	ah	0h	h	0	ho	in	mo
has	his	has	he	as	he	is (ำใหก)
how	now	ho	W	ho	W	har	M	how

Write the words in their correct shapes.



Colour the 'no' mirrors yellow.



Draw a rat and a cat.

Trace the words.



017

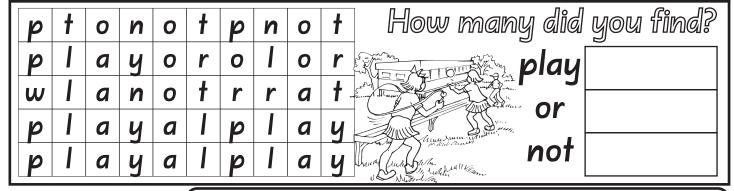
play

		Colour	the cori	rect lett	ers to m	nake the	word. Wrife it again.
or	e	0	a	ĺ		d	
not	n	Î	C	0	k	f	
play	p	9		S	<u>a</u>	y	

Unjumble the letters and write the word.

lapy ro ton

Find the words 'play, or, not' as many times as you can.



Match the beginning to the correct ending. Write the word.

	<i>r</i>	Write	nt
you are NOT HERE!	ot	the missing	r
n	lay	letters.	ply



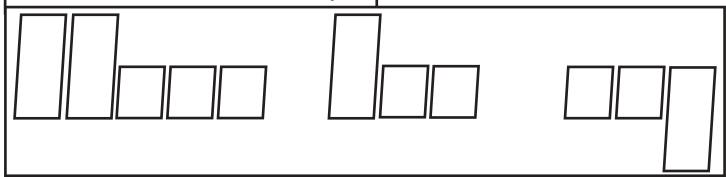
Trace the words and write them again.

her there any

Trace the words that are the same as the first one.

there	there	the	ther	e th	1ere
her	here	her	her	her	him
any	any	any	ant	any	any

Write the words in their correct shapes.



Colour the 'there' mice red. Colour the 'any' mice green. Colour the 'her' mice yellow. anu her there her any any any there her her there there her any any there



Draw a dog up a tree.

Trace the words.

said

OUT

baby

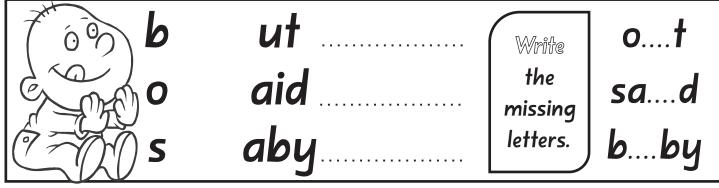
		Colour	the corr	rect lett	ers to m	nake the	word. Write it again.
out	a	0	Ш	e	a	骨	
baby	h	b	a	b	d	y	
said	S	0	a	ĺ	h	d	
				Unj	umble tl	ne letter	rs and write the word.

uto dais yabb

Find the words 'said, baby, out' as many times as you can.

9	d	b	a	b	y	b	a	b	y	How many did you find?
S	a	i	d	t	и	0	и	t	b	baby
9	p	S	a	i	d	0	и	t	a (
m	d	i	a	S	а	0	и	t	b	said
b	a	b	y	n	9	S	a	t	y	out _

Match the beginning to the correct ending. Write the word.



www.burrabooks.com.au

Draw three blue rats.



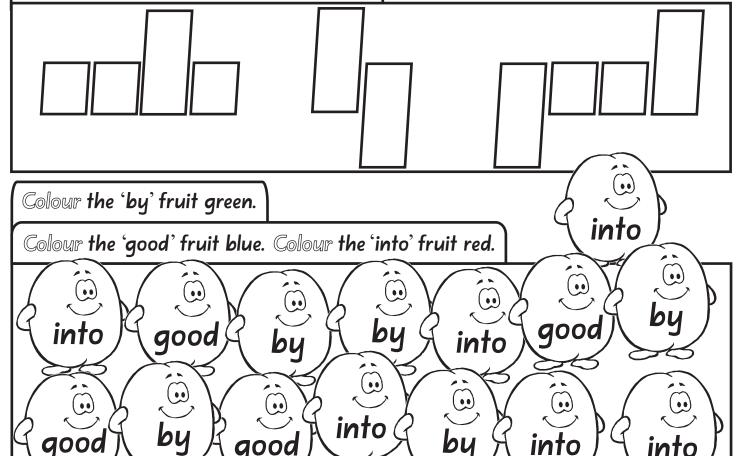
Trace the words and write them again.

by good into

Trace the words that are the same as the first one.

by	by l	by	by	be	say	by
good	glad	90	od	9000	d god	od
into	into	unc	10	into	into	into

Write the words in their correct shapes.





much

OUT MOW

			,													
				G	olou	r th	e co	orrec	t lett	ters to r	nake	the	word.	Write	it a	gain.
n	ow		m		n		0		a	m		\mathbb{W}				
0	ur		0		<u>a</u>		U		n	r		n				
m	uch		m		a		U		e	C		h				
									Unj	iumble i	the le	etter	s and u	urite t	he u	vord.
u	ro				. (IJ	0	n.			C	U	hn	1		
				Fi	nd t	he u	vor	ds 'o	ur, n	ow, mu	ch' a	s m	any tim	nes as	you	can.
n	o w	r	m	0	0	и	r	i		How	/	\sim	_	you	fir	nd?
h	t u	h	u	w	n	u	и	w		O		mı	ıch			
	o u m u	r c	c h	w	0	n	0	w	~	22		0	ur			
	ис	1	c		m		С	1	0	W.	•	n	วพ [
<i>M</i>	Ã			M	latcl	h th	e be	gini	ning	to the c	orre	ct en	nding. 🛚	Write t	he u	uord.
			m	•		L	ır					₩	/rite	m.	c	•
	A STANK		n			u	ck	1					the ssing	n.	l	N
		}	0			0	W	1				let	ters.	O	l ;	r

www.burrabooks.com.au

Draw eight red cats.



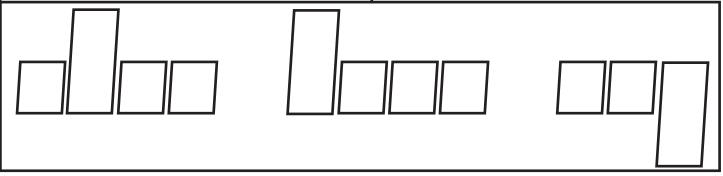
Trace the words and write them again.

when say down

Trace the words that are the same as the first one.

when	when	what	when	when
down	done	down	down	down
say	say	say sa	d said	say

Write the words in their correct shapes.



Colour the 'when' pillows yellow.

Colour the 'say' pillows blue. Colour the 'down' pillows green.

down

when

when

when

when

say

down

say

down

say

say

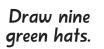


black

Car

just

		911/2				112)11				
Colour the correct letters to make the word. Write it again.										
just	y	j	า น	S	背					
car	e			n						
black	b			@	k					
			Unji	umble the	e letters and u	urite the word.				
rac.		SU	ıtj		lcbkd	7				
		Find the w	vords 'car, b	lack, just	' as many tin	nes as you can.				
k c a	l b	t j e	k k	-low m	nany did	you find?				
c c c	t s	- J 	c r		black					
a a a	u v	1 1	ra ac		car					
jus	t b	, ,	c k		just [
		Match the	beginning t	o the cor	rect ending. \	Write the word.				
	b	us	t		Write	cr				
1+3=	C	lac	:k		the	lac				
			6		letters.					





Trace the words and write them again.

left must away

Trace the words that are the same as the first one.

Ieft left left lift loft left lift must must must away away sway away

Write the words in their correct shapes.

Colour the 'must' popcorn yellow.

Colour the 'away' popcorn blue. Colour the 'left' popcorn green.

away

must
left

left

away

left

away

must
left

must

left

left

away

left

left

away

left

left

left

left

left

left



brown want pink

		Colour	the corr	ect lette	ers to m	iake the	word. Write it again.
brown	b		0	m	W	n	
pink	q	p	ĺ	m	n	k	
want	W	m	a	U	n	f	

Unjumble the letters and write the word.

nipk tanw rnbow

Find the words 'pink, brown, want' as many times as you can.

k	n	t	k	е	w	а	n	<i>†</i>	r	How many did you find?
n	p	n	b	r	0	w	n	n	p	brown
i	i	а	b	r	0	w	n	а	i	The state of the s
p	n	w	0	r	b	r	0	w	n	want
Z	k	С	b	9	b	p	i	n	k.	pink

Match the beginning to the correct ending. Write the word.



ink ant

Write
the
missing
letters.

bro....n

Draw three green things.



Trace the words and write them again.

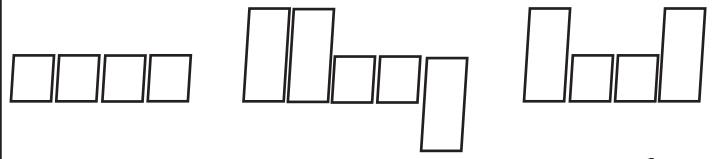
thing took came

.....

Trace the words that are the same as the first one.

thing	thing	thin	thing	thing
came	came	came	e Cam	ne cram
took	tock	took	tick t	book took

Write the words in their correct shapes.



Colour the 'thing' shells red.

Colour the 'came' shells blue. Colour the 'took' shells green.

thing took came took thing came thing came thing took took took



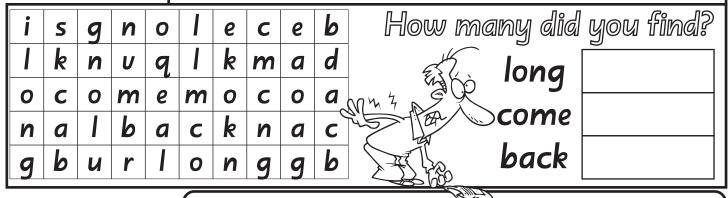
long back come

		Colour	the corr	rect lette	ers to m	ake the	word. Wrife it again.
long		a	0	n	m	g	
back	f	b	U	a	C	k	
come	C	a	0	m	n	@	


Unjumble the letters and write the word.

nolg kabc moce

Find the words 'come, back, long' as many times as you can.



Match the beginning to the correct ending. Write the word.



ome.....

ong.....

Write
the
missing
letters.

l....n....

со....е

ba...k

Draw ten yellow things.



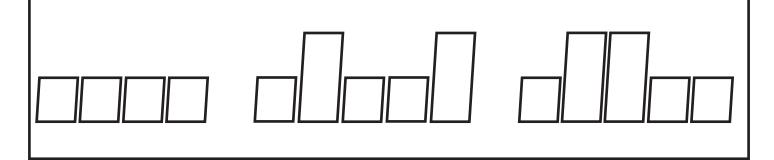
Trace the words and write them again.

about after some

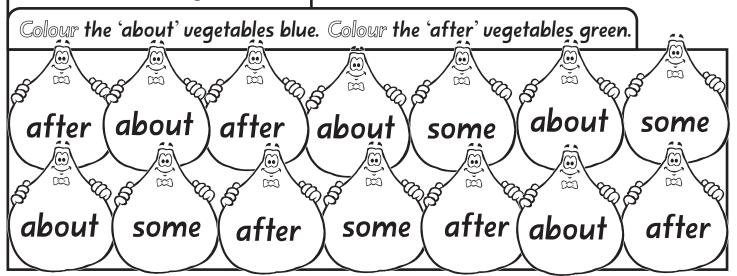
Trace the words that are the same as the first one.

about	about	abou	t boat	t about
after	after	offer	after	after
some	same	some	same	some

Write the words in their correct shapes.



Colour the 'some' vegetables red.





		(G()()	411G1		1611
		Colour the correct	letters to make	e the word.	Write it again.
could	C	о <u>и</u>	n I	d	
only	a	0 U	n I	<u>y</u>	
their	廿	hb	e i	r	
			Unjumble the I	etters and u	urite the word.
ucol	d	noyl		etihi	^
	F	find the words 'thei	r, only, could' d	as many tim	es as you can.
1	q d	r y t d y			you find?
IIh	q d I i	r y t d y I h I t I		any did could	
I I h	_ _	r y t d y		any did could only	
I I h	q d l i e n	rytdy IhItI euhnn		any did could	
I I h u b u o o h	q d l i e n o i	r y t d y I h I t I e u h n n o n I y o	How mo	any did could only their	you find?
I I h u b u o o h	q d l i e n o i	rytdy IhItI euhnn onIyo rieht	How mo	any did could only their	you find?
I I h u b u o o h c t o	q d l i e n o i	r y t d y I h I t I e u h n n o n I y o r i e h t Match the beginning	How mo	any did could only their	you find? Vrite the word.

Draw a boy in a red hat.



Trace the words and write them again.

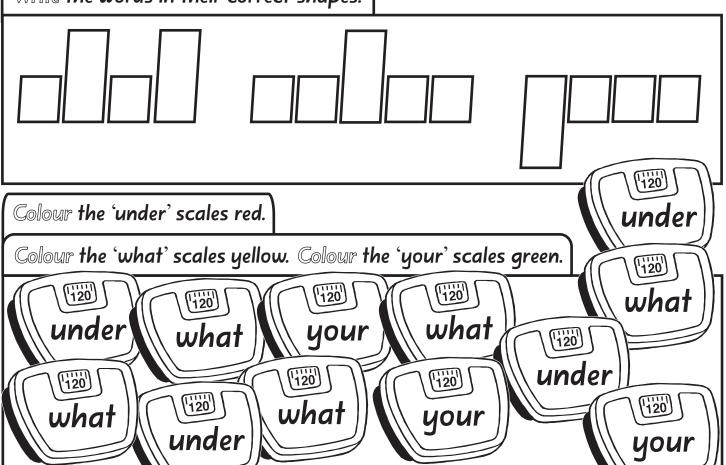
what your under

.....

Trace the words that are the same as the first one.

under	under	unde	er un	do u	under	
your	your	you	your	our	your	
what	what	what	wher	n hat	' We	

Write the words in their correct shapes.



Starting Sight Words ~ Workbook provides activities to help young students recognise and use high frequency sight words.

- * The activities are simple and repetitive in order for the students to experience success and develop confidence in these early stages of reading.
- * The activities focus on the visual aspects of words, so that the students will begin to develop quick word recognition and be able to use these words in conjunction with developing phonetic awareness.
- * There are 135 high frequency sight words covered.

	T	his book is suitable for the following grades in different states.							
	NSW	ACT	VIC	TAS	WA	NT	SA	QLD	NZ
K, Prep	\checkmark	√	√	√					
1	\checkmark	\checkmark	\checkmark	\checkmark	\checkmark	\checkmark	\checkmark	\checkmark	√
2					\checkmark	\checkmark	\checkmark	\checkmark	▼
3									
4									
5									L.
6									95
7									

Burrabooks publications are written by Australian teachers who have had extensive classroom experience.

For more information visit:

www.burrabooks.com.au



