




# READ and WRITE

Early Grades




**Educational Worksheets** 





## READ and WRITE

Early Grades





www.burrabooks.com.au

#### Read and Write ~ Early Grades

written by Greg and Louise Porich © Burrabooks Pty Ltd. First Published 2006

ABN 22 070 006 085 P. O. Box 611, Moruya NSW 2537 Ph: 0244 742 355 Fax: 0244 742 399

#### All rights reserved.

Except under the conditions described in the Copyright Act, 1968 of Australia and subsequent amendments, no part of this publication may be reproduced, stored in a retrieval system or transmitted in any form or by any means, electronic, mechanical, photocopying, recording, scanning or otherwise without the express prior permission of the copyright owner.

As with all Burrabooks publications every attempt is made to acknowledge copyright. Any infringements are purely coincidental and the publisher offers apologies where applicable.

ISBN 1 92098 220 5


Www.burrabooks.com.au mail@burrabooks.com.au



#### Introduction

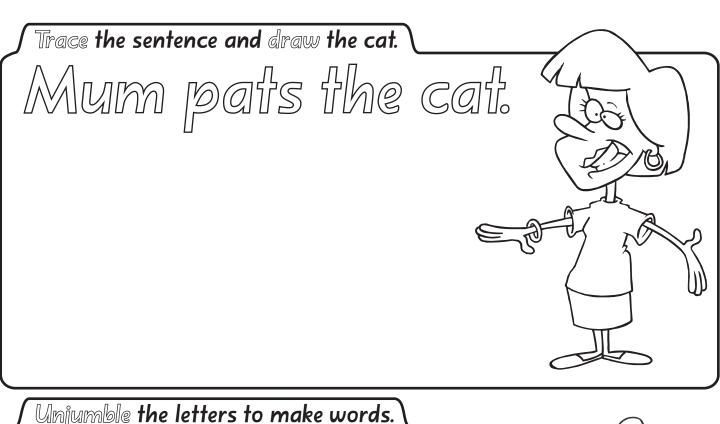
Read and Write provides activities to assist in the recognition of three letter word families and early sight words.

#### These following word family words are used in the activities



#### Also included are the following early sight words

mum	the	has	а	dad	is	in	she
her	they	girl	boy	on	my	he	men
are	put	one	man	can	you	see	look
plays	with	likes	baby	from	all	blue	car





$\int$ Unjumble the	e letters to m	ake wor	ds. \		
tac		het	•••••	AM	$\supset$
sapt	И	Mm			
Write the sen	tence again.				
	J				
					······································
Find and trace	ce the words	from the	e sentence.		
Mum	has	is	pais	van	Q

Mum has is pats van a the put hen run cat

What does the cat like to eat? Finish the sentence.

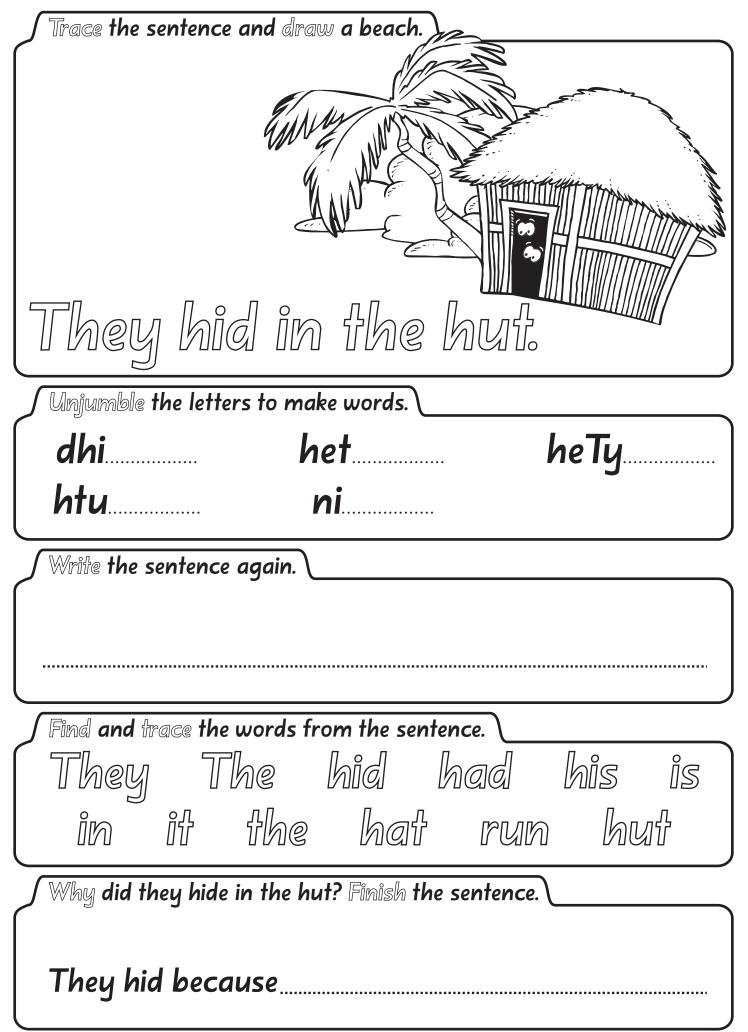
The cat likes






Trace the sentence and draw a tree. She cut her leg. Unjumble the letters to make words. rhe..... utc heS gel..... Write the sentence again. ackslashFind and trace the words from the sentence. cut his the She He can log if her man leg 0h How did she cut her leg? Finish the sentence. She cut her leg on\_\_\_\_\_

Trace the sentence and draw some rubbish. The rat is in the bin. Unjumble the letters to make words. het hTe..... nib Write the sentence again. Find and trace the words from the sentence. To The cat rat his is dot in the dip bin lid What does the rat like to eat? Finish the sentence. The rat likes to eat.....



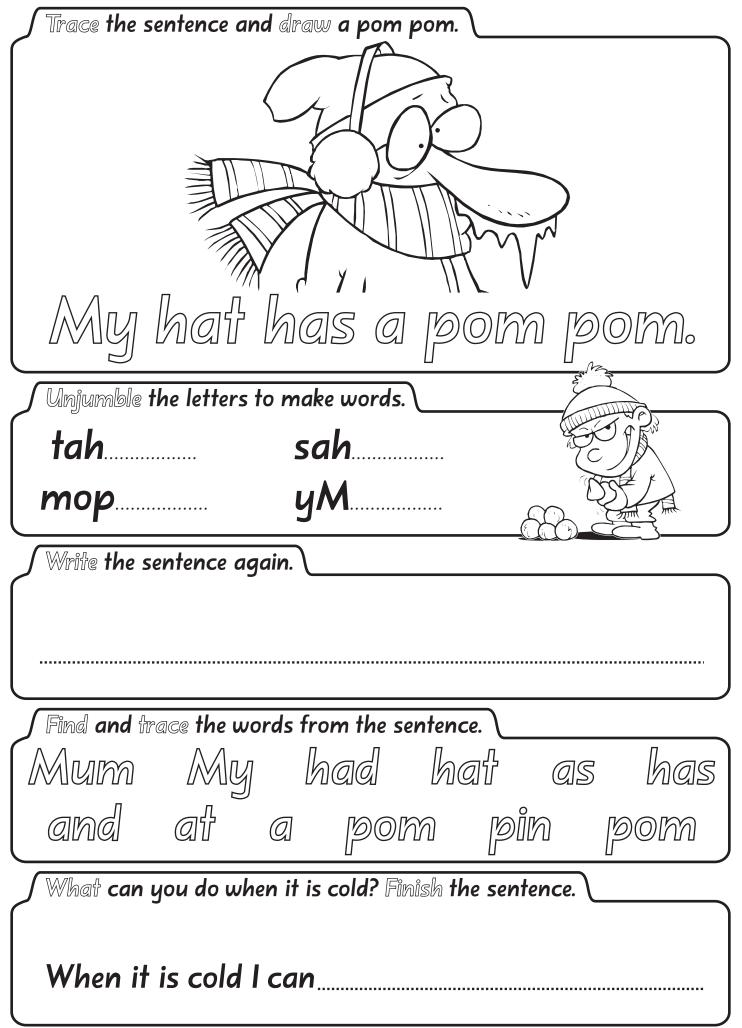
Trace the sentence and draw the ham in the pot. The ham is in the pot. Unjumble the letters to make words. mha..... hTe..... top..... Write the sentence again. Find and trace the words from the sentence. The him ham is it im bin the at her pot Who is cooking the ham? Finish the sentence. is cooking the ham.



Ted has six red tins." Unjumble the letters to make words. der edT xsi stin sah Write the sentence again. Find and frace the words from the sentence. Ted him has is as six bed red it in tins What is in the tins? Finish the sentence. The tins are filled with

Trace the sentence and draw six red tins. angle

Trace the sentence and draw a boy. A boy sat on the box. Unjumble the letters to make words. tas..... yob **no**..... het xob Write the sentence again. Find and trace the words from the sentence. A An boy dog sat sit on in the fox box six What is in the box? Finish the sentence. The box is filled with



Trace the sentence and draw some mud.

### The fox sat in the mud.



	THE TELLETS TO MICKE WOLDS.	
ni	hte	hoT

dum fxo sta

Wrife the sentence again.

Find and trace the words from the sentence.

The tub fox fax sit sat in the mum mad mud

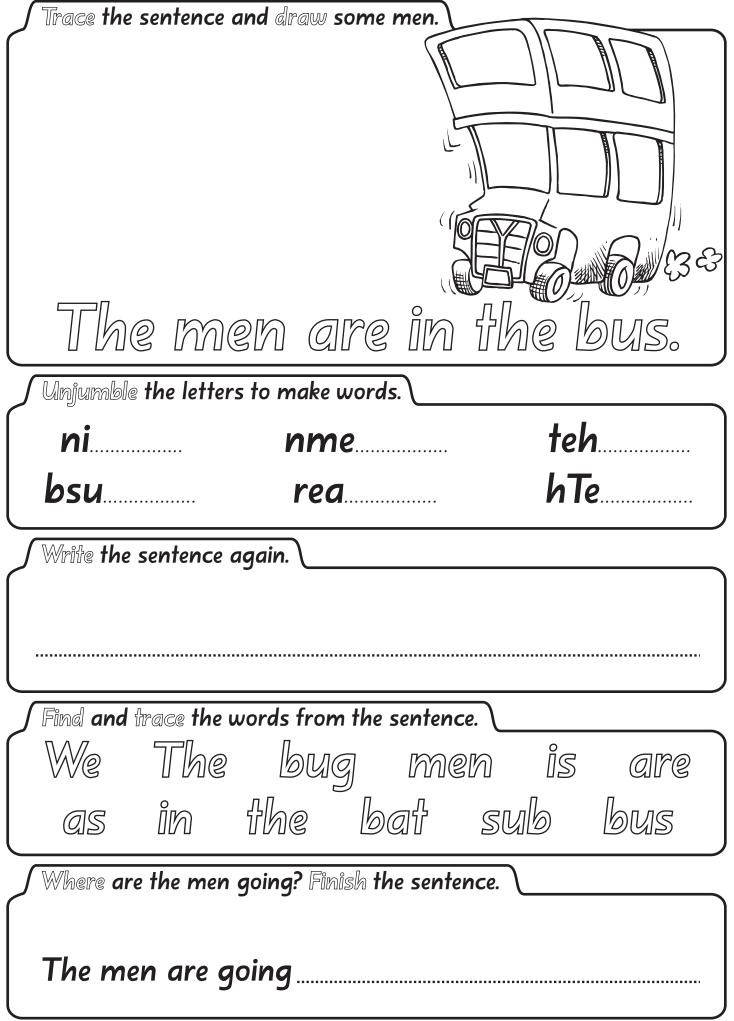
Why did the fox sit? Finish the sentence.

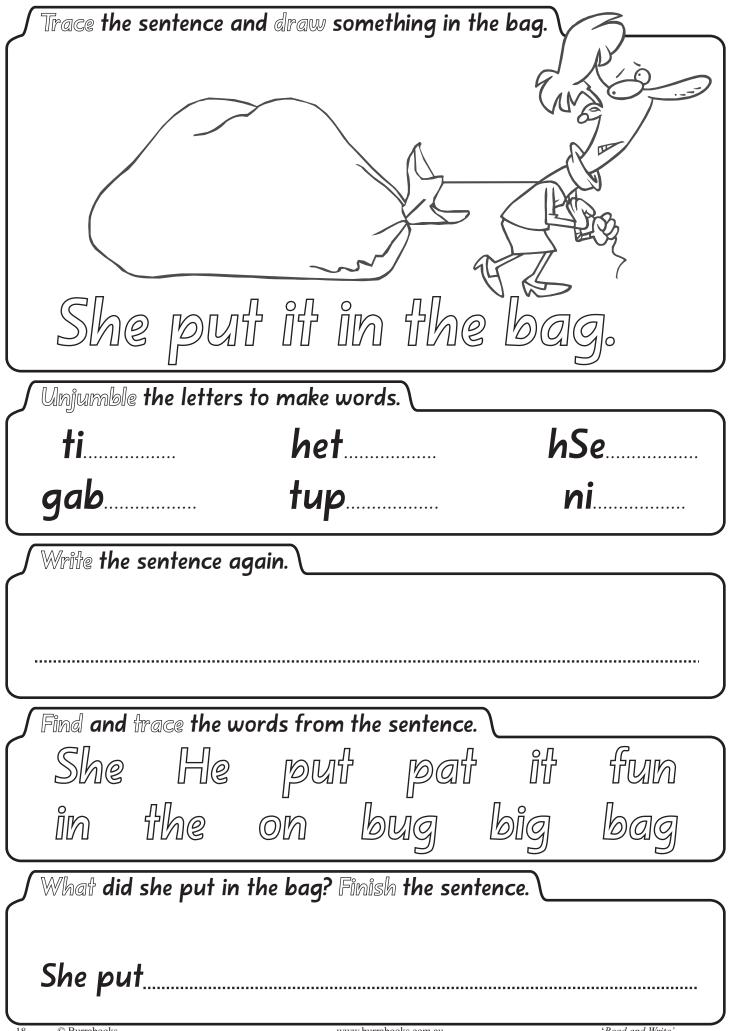
The fox sat because

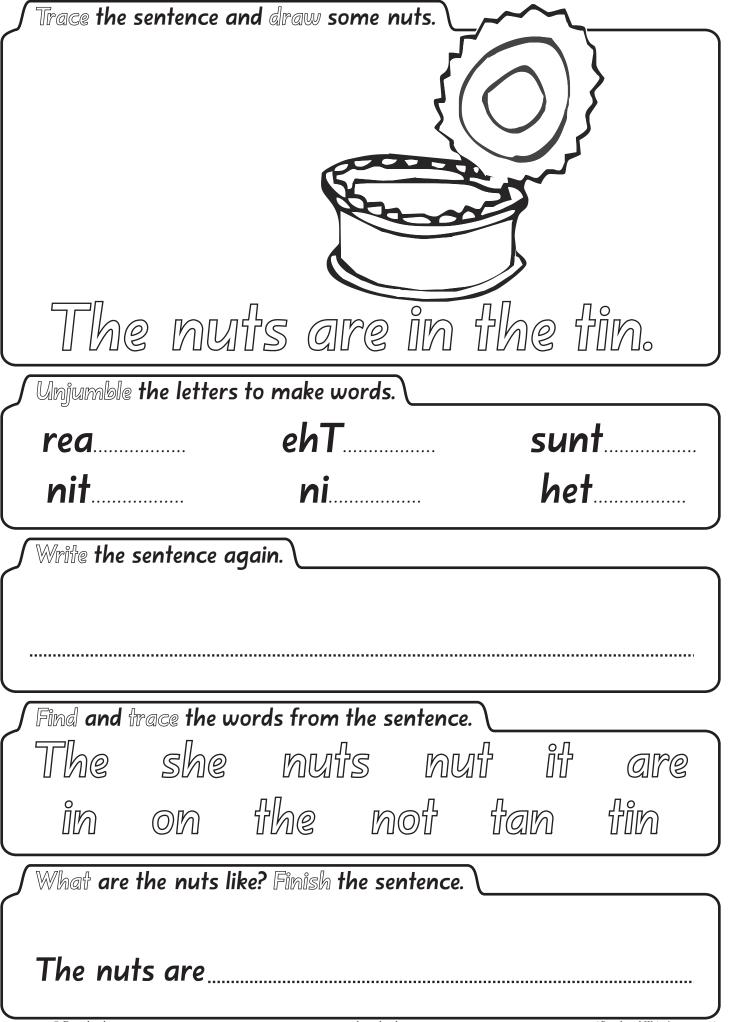
		d draw a cap. \	
•			
		ar c	
	and the		
	£ 2.4		
		The conference of 25 50 33	
	N Car	p is on i	The MINA
	9 99		
J Unjumble	the letters to	o make words.	
no		pac	het
	••••••	P 4 5	_:
yM	•••••	gur	<b>SI</b>
Write the	sentence ago	ain.	
Write the	sentence ago	ain.	
Write the	sentence ago	ain.	
Write the	sentence ago	ain.	
Find and t	Frace the wo	rds from the sentence	
Find and {	Frace the woi	rds from the sentence	is on
Find and {	Frace the woi	rds from the sentence	is on
Find and the Me	Frace the world My	rds from the sentence  Cap Ca  a rag	is on rug mat
Find and the Me	Frace the world My	rds from the sentence	is on rug mat
Find and the Me	Frace the world My	rds from the sentence  Cap Ca  a rag	is on rug mat
Find and the Me  Falt  How did the	frace the world he cap get o	rds from the sentence  Cap Ca  a rag	is on rug mat
Find and the Me	frace the world he cap get o	rds from the sentence  Cap Ca  a rag	is on rug mat


			draw a bug.			
	The	e bu	g is il	n fh	e wel	
<u></u>	Unjumble th	ne letters to	make words			
	gub	•••••	hte		si	
	bwe		ni		hTe	
Ī	Write the sei	ntence agaiı	n.			
						Ì
	Find and tra	ice the word	ls from the s	sentence.		
	_	_	_		mud	in
	The	dog	bug	is	\ mud et wa	
	The	dog the	bug web	is we	rt wa	
	The tin	dog the	bug web	is we	rt wa	
	The tin	dog the appen to the	bug web	is we	rt wa	

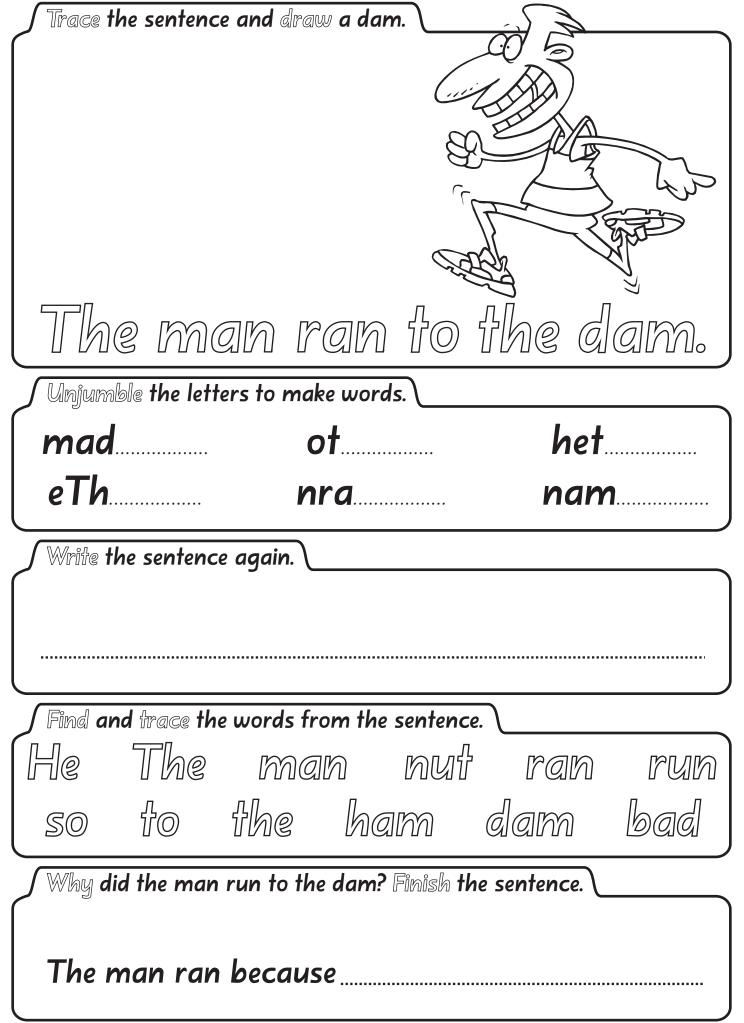
Trace the sentence and draw ten hens. He fed the ten hens. Unjumble the letters to make words. het..... nehs def net..... Write the sentence again. Find and frace the words from the sentence. Her He fit ted tat tun it the in ten pens hens What do the hens eat? Finish the sentence. The hens eat






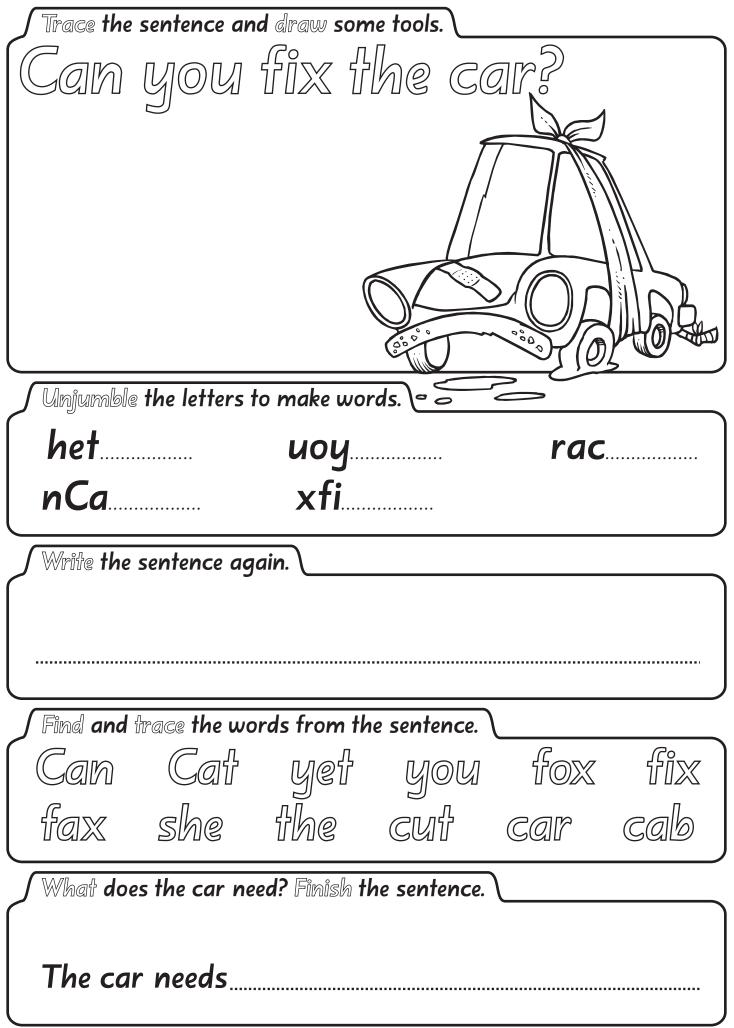






Can you see the fin?  Unjumble the letters to make words.  ese
Unjumble the letters to make words.  ese nif naC
ese nif naC
hetouy
Write the sentence again.
Find and trace the words from the sentence.
Cap Can yet you in yes
cee cad the time tam time
What is the fin from? Finish the sentence.
The fin is from
Find and trace the words from the sentence.  Cap Can yet you in yes  see sad the fun fan fin  What is the fin from? Finish the sentence.






Trace the sentence and draw Tim. Mum is mad at Tim. Unjumble the letters to make words. dam umM mTi..... Write the sentence again. Find and trace the words from the sentence. mot it Dad Mum no is mad mud at a Tom Tim What did Tim do? Finish the sentence.

Trace the sentence and draw a red mat. A cat is on the red mat. Unjumble the letters to make words. hte..... no..... si..... der tam Write the sentence again. Find and frace the words from the sentence. A can cat is cut the it red rod mud mat What does the cat like to do? Finish the sentence. The cat likes

J	Trace the sev	ntence a	ınd diraw d	a cod. \				_
	Look	af	the	COG	0h	a	rod.	, 
5	Unjumble th	e letters	to make i	words.				_
	doc		ta.		ı	no.		
	het		dor	<b>^</b>	k	oLo	<b>)</b>	
5	Write the ser	ntence a	gain.					_
	Find and tra	ce the u	ords from	the senten	ce.			<b>ノ</b>
	Look	ÎÎ	af	the	Ca'	л Г	cod	
	@IB	lbija	g	red	roc		rid	
	0h		-					
\	What will th			ne sentence.				ノ -
		e cod do		ne sentence.				

Trace the sentence and draw a cub. Sam plays with the cub. Unjumble the letters to make words. het maS yaslp..... bcu..... htwi..... Write the sentence again. ackslashFind and frace the words from the sentence. Sam Sum plays it is with to the cat cab cub What will the cub grow into? Finish the sentence. The cub will be a



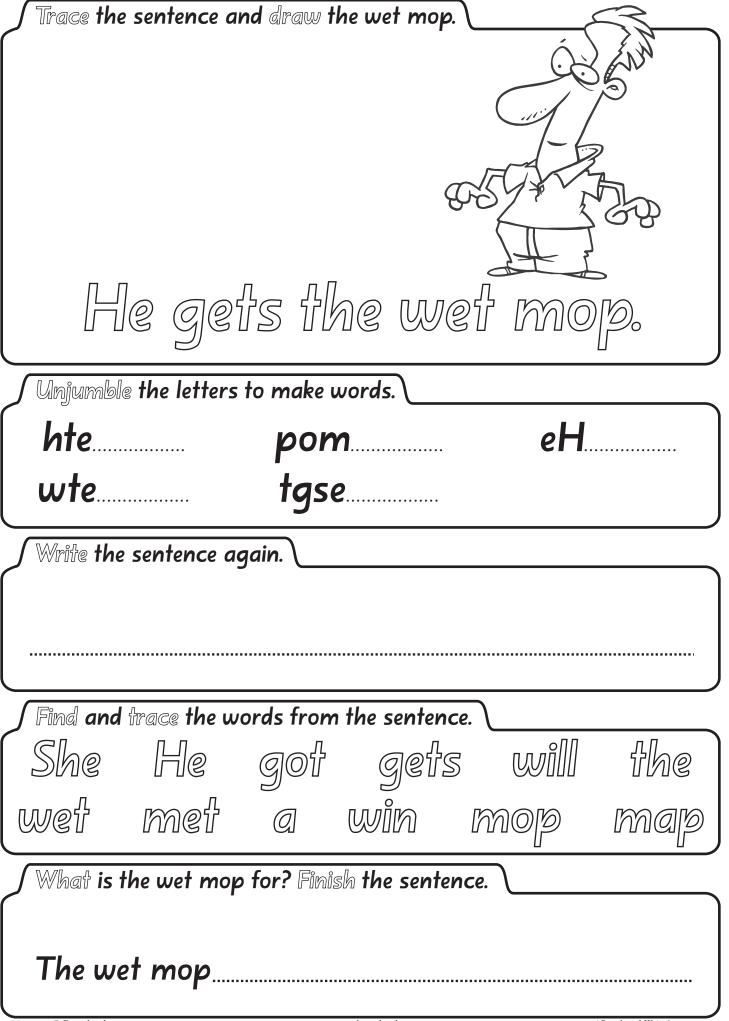
Trace the sentence and draw a bib. The baby has a red bib. Unjumble the letters to make words. ibb..... abby..... rde..... hTe Write the sentence again. ackslashFind and frace the words from the sentence. The boy baby it has sad red is bad bib What is the baby's name? Finish the sentence. The baby is called

Trace the sentence and draw a chair.



## She sime from the cine

		יוו פי		7118 GU	
J Unjumble ti	he letters t	o make w	ords.		
spis		mrof	F	puc	
hte		hSe	······	-	
Swrite the se	:ntence ag	ain.			
			the sentence.		
The	She	is	sips	sat	sif
from	in	the	cat	cap	cup
What will si	he do next	 ? Finish t <i>v</i>	ne sentence.		
					`
She will					



$\int$ Trace the sentence and draw a mat. $iglar{}$	
The pup is on the r	mat.
Mnjumble the letters to make words.	
no ppu het	t
Teh atm si	
Write the sentence again.	
Write the sentence again.  Find and trace the words from the sentence.	
Find and trace the words from the sentence.  The pip pup pop is	s sit
Find and trace the words from the sentence.	s sit
Find and trace the words from the sentence.  The pip pup pop is	_
Find and trace the words from the sentence.  The pip pup pop is on in the rug mug	_
Find and trace the words from the sentence.  The pip pup pop is on in the rug mug	_

Trace the sentence and draw a red bus.



## Meg stops the red bus.

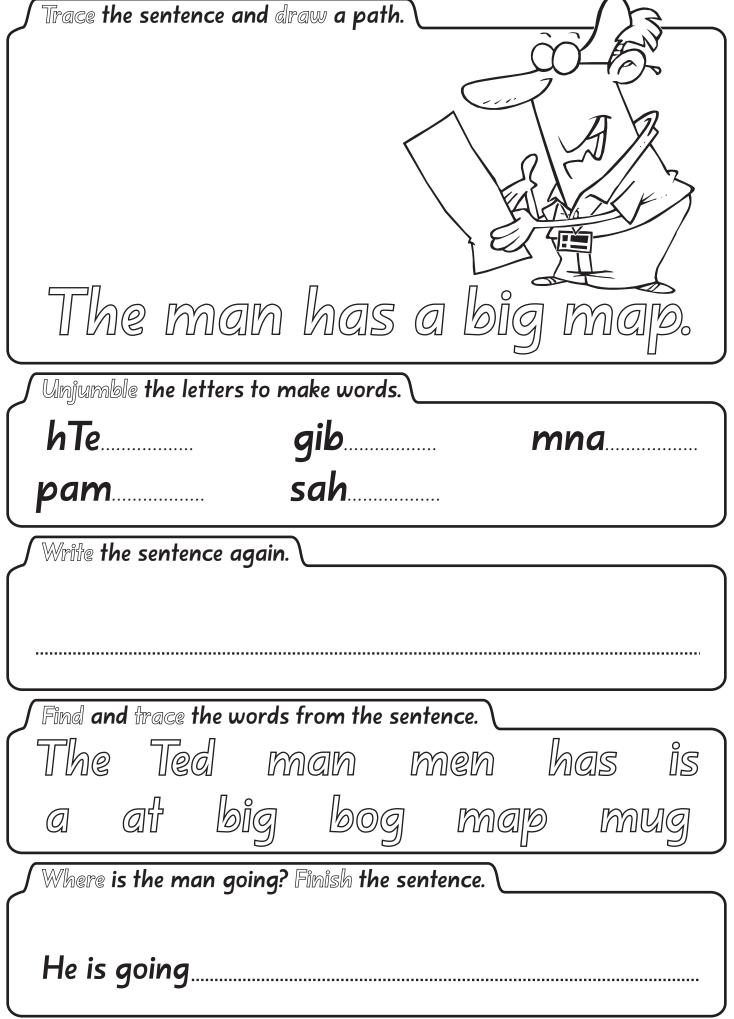
	the letters t	Ш					
hte		gMe		dre	dre		
postssbu							
∫Write the s	sentence ago	ain.					
	race the wo	uda fuana N		<u> </u>			
				s is	the		
bag				sub			
Where is Meg going? Finish the sentence.							
Moglis	•						

© Burrabooks www.burrabooks.com.au 'Read and Write'


J Trace the sentence and draw	some more mud.		
	Teo Contraction of the Contracti		
	(0)		
			\\\\\\\\\\\\\\\\\\\\\\\\\\\\\\\\\\\\\\
		Time of	
ППП			
Look at	all the	mud.	J
Unjumble the letters to make	e words.		
tako	oL	a	
dumeh	ıt		
✓ Wrife the sentence again. \			
Write the sentence again.			
Write the sentence again.			
Write the sentence again.			
Find and trace the words fro			
		is	sif
Find and trace the words fro	at ball		sif nug
Find and trace the words fro Book Look	at ball rub m		
Find and trace the words fro Book Look all at the	at ball rub m		
Find and trace the words fro Book Look all at the	at ball rub m		

Trace the sentence and draw a hut. Dad met Mum at the hut. Unjumble the letters to make words. hte..... tem..... adD umM..... Write the sentence again. ackslashFind and trace the words from the sentence. Dad dog met is Mum at mat the tub nut hut Where are they going? Finish the sentence. They are going

6 © Burrabooks www.burrabooks.com.au 'Read and Write



© Burrabooks www.burrabooks.com.au 'Read and Write'



'Read and Write © Burrabooks www.burrabooks.com.au


Trace the sentence and draw a big red jet. Tim sees a big red jet. Unjumble the letters to make words. \ miT..... gbi edr..... eess Write the sentence again. angleFind and trace the words from the sentence. Tim Tom saw sees big bog bag red jar Where is Tim? Finish the sentence. Tim is\_\_\_\_\_

Trace the sentence and draw a bus stop. She runs to the bus stop. Unjumble the letters to make words. het..... pots nsur..... Write the sentence again. angleFind and trace the words from the sentence. She see runs to tar ran the bug bus a step stop Why is she running? Finish the sentence.

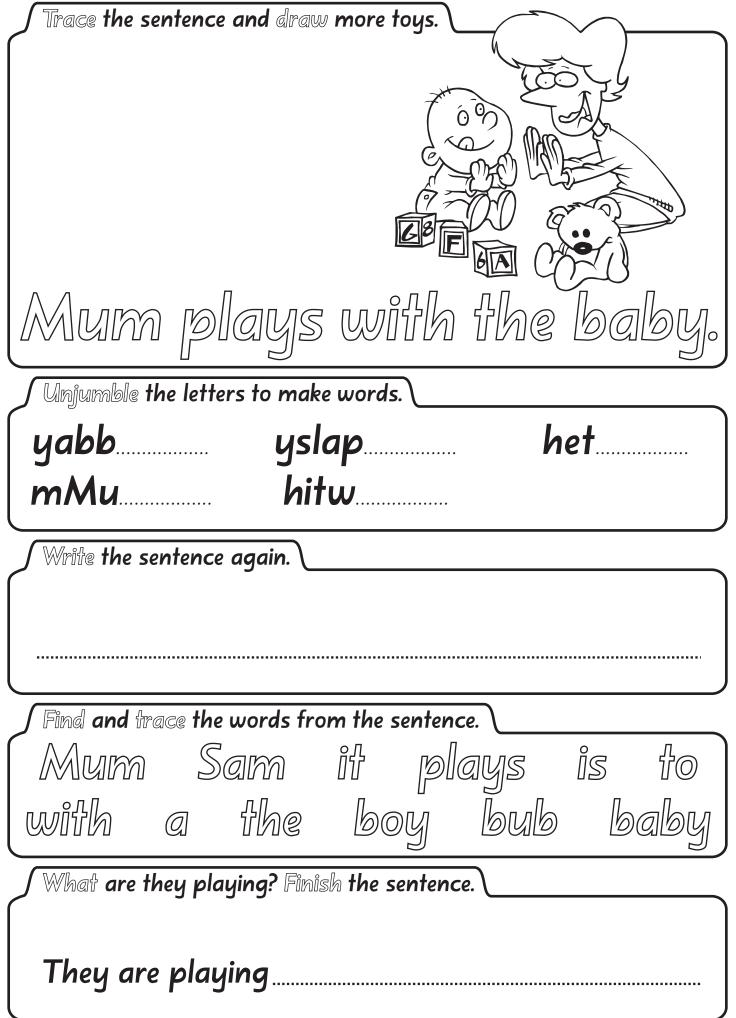
		ind draw son			$\overline{}$
The	dog	play	s wifl	h the	cat.
<b>Sunjumb</b>	le the letters	to make wo	rds.		
yapls.		het		hTe	
cta		gdo		tihw	
Swrite th	e sentence a				
Write th	e sentence a				
			ne sentence.		
Find and	d trace the w	gain. \		plays	in
Find and	d trace the w	gain. vords from the		plays cap	in
Find and The with	I frace the u She hat	gain. vords from the	pay car	_	_
Find and The with	I frace the u She hat	gain. \ words from the alog the	pay car	_	_

Trace the sentence and draw a bed. The girl has a big doll. Unjumble the letters to make words. sah hTe..... rilq lodl..... gib..... Write the sentence again. angleFind and trace the words from the sentence. The get girl his has big bug dog doll bell What will the girl do? Finish the sentence. ackslashThe girl will

Trace the sentence and draw a tree. The boy has a blue gun. Unjumble the letters to make words. sah **уо**в..... nug..... uleb Teh Write the sentence again. Find and frace the words from the sentence. The bay boy his has an red blue got get Who is the boy playing with? Finish the sentence. He is playing with.....



Trace the sentence and draw Tom. Tom is in the red van. Unjumble the letters to make words. moT..... nau eth Write the sentence again. Find and trace the words from the sentence. my Tom the is in OM the rid red rod man Van Where can Tom go in the van? Finish the sentence. ackslashTom can go\_\_\_\_\_



© Burrabooks www.burrabooks.com.au 'Read and Write

**Read and Write** will provide activities to assist in the recognition of three letter word family words and early sight words.

- \* The words are used in sentences which also contain pictorial clues.
- \* The activities involve reading and completing a picture, unjumbling letters to make words, tracing and writing sentences and answering a question about the sentence.
- \* The instructions and activities are simple and repetitive to allow the student to achieve success and confidence in this early stage of reading.

	This book is suitable for the following grades in different states.									
	NSW	ACT	VIC	TAS	WA	NT	SA	QLD	NZ	
K, Prep	$\checkmark$	<b>√</b>	<b>√</b>	<b>√</b>						
1	$\checkmark$	$\checkmark$	$\checkmark$	$\checkmark$	$\checkmark$	$\checkmark$	$\checkmark$	$\checkmark$	$\checkmark$	
2					$\checkmark$	$\checkmark$	$\checkmark$	$\checkmark$	$\checkmark$	LOWIER
3										_
4										MIDDLE
5										
6										
7										WPPER

**Burrabooks** publications are written by Australian teachers who have had extensive classroom experience.

For more information visit:

www.burrabooks.com.au



